

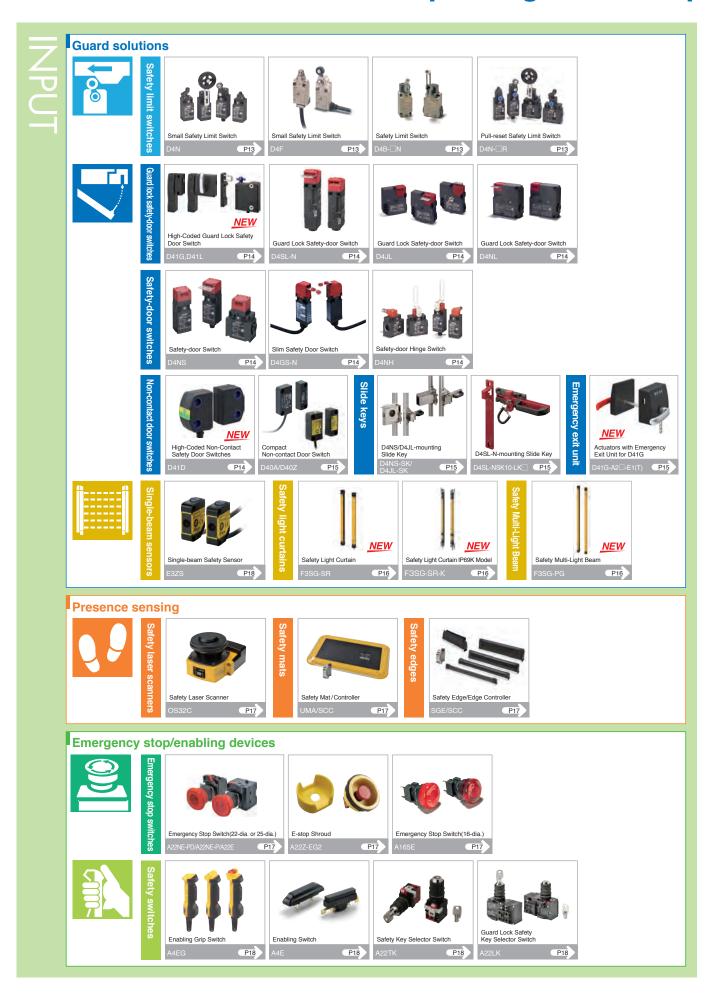
Safety Components

Selection Guide

Complete lineup of safety components from input and logic to output



Omron products provide variou Choose input, logic and output



is functionalities.

components that are suitable for the machine's risks.





Product Application Examples

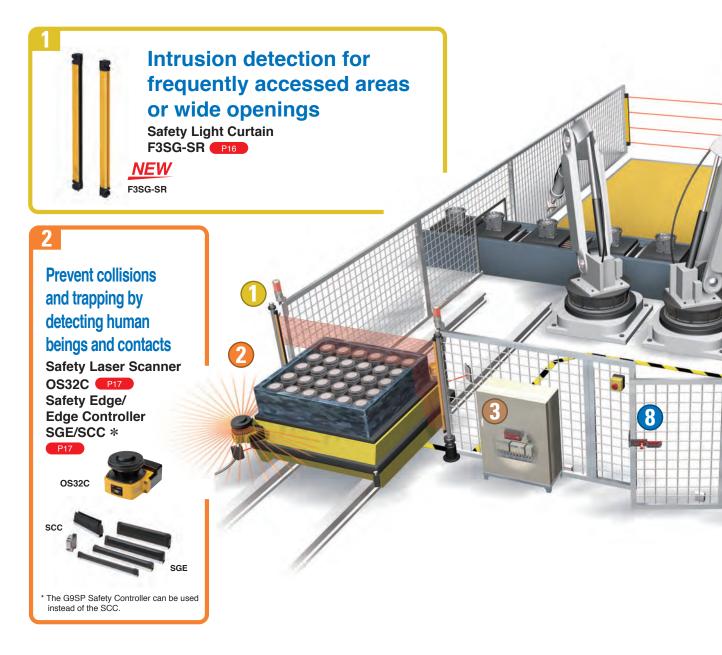
Omron safety components help improve machine safety



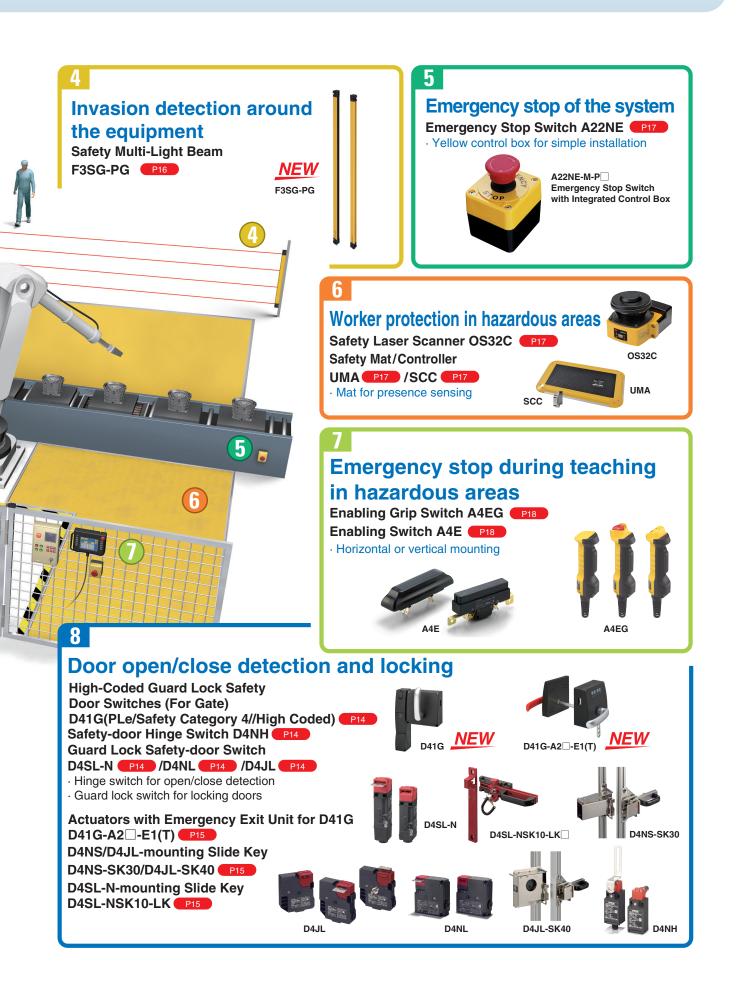


Product Application Examples

Omron safety components help protect workers at manufacturing sites



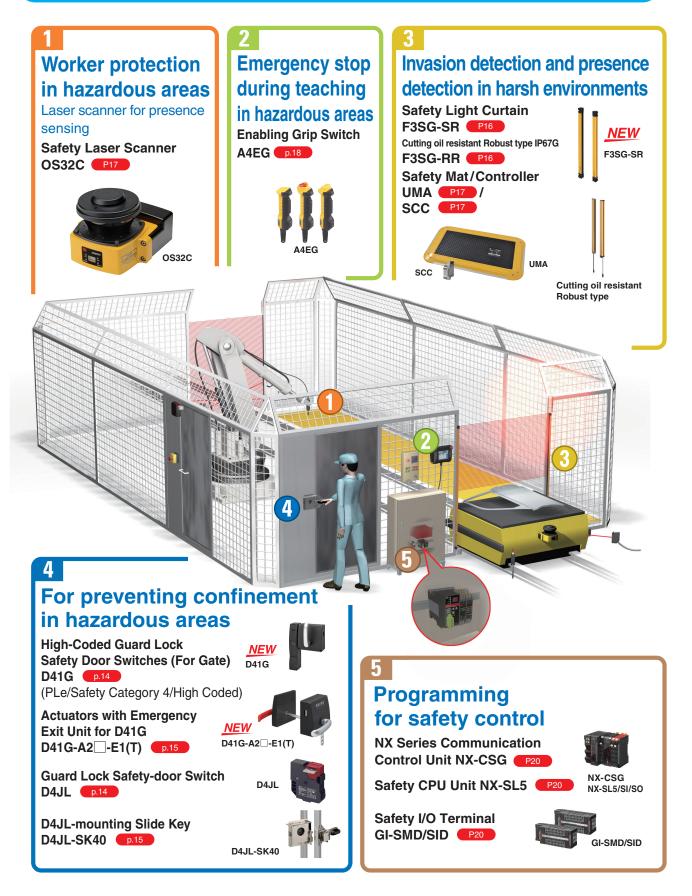




Safety Application Examples

Applications by industry

1. Automotive



Applications by industry

2. Machine tool



Safety CPU Unit NX-SL5 P20

Safety I/O Unit NX-SI/SO P20

G9SP

NX102

NX-SL5/SI/SO

G9SX

getting trapped

D41G-A2□-E1(T)

D4.II

NEW

SCC SGE

SCC P17

Safety Application Examples

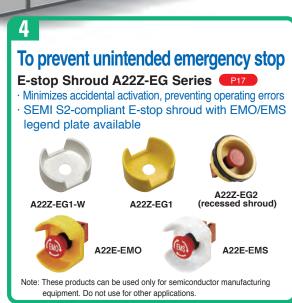
Applications by industry 3. FPD manufacturing equipment











Applications by industry

4. Semiconductor manufacturing equipment



To a small opening

Safety Light Curtain F3SG-SR P16

Safety Light Curtain F3SJ-A P16





To prevent unintended emergency stop

E-stop Shroud

A22Z-EG Series P17

- · Minimizes accidental activation, preventing operating errors
- · SEMI compliant







A22Z-EG2 (recessed shroud)

Note: These products can be used only for semiconductor manufacturing equipment. Do not use for other applications.

In the movable guard in the clean room

Particle free

Compact Non-contact Safety Door Switch

D41D (PLe/Safety Category 4//High Coded)

D40A (PLd/Safety Category 3)

D40Z (PLe/Safety Category 4)







Note: Safety controller G9SP and G9SX-NS are separately required for D40A and D40Z

Safety Application Examples

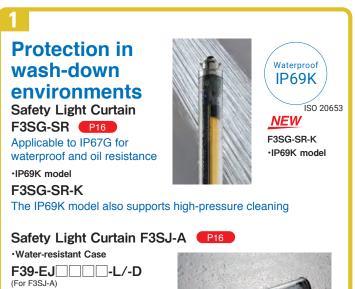
Applications by industry 5. Food production equipment

IP67 compliant

environment-resistant case F3SJ-A,

F39-EJ





In the selection of the guarded area of the opening
Safety Laser Scanner
OS32C P17







■ Safety limit switches

Model	Appearance	Features
D4N Small Safety Limit Switch		Lineup with up to 3 contacts: 1NC/1NO, 2NC, 2NC/1NO, 3NC, 1NC/1NO MBB and 2NC/1NO MBB M12 connector type for quick wiring and easy replacement For standard loads and micro loads
D4F Small Safety Limit Switch		 An incredibly small limit switch with a direct opening mechanism (four-contact construction model). High sensitivity 2 and 4 contact types IP67 protection
D4B- N Safety Limit Switch		Direct opening mechanism (NC contacts only) opens contacts when faults occur Indicates applicable operating zone Push-button switching to control left and right motion IP67 protection
D4N-□R Pull-reset Safety Limit Switch WEB		Lineup with up to 3 contacts: 1NC/1NO, 2NC, 2NC/1NO and 3NC M12 connector type for quick wiring and easy replacement For standard loads and micro loads

■ Safety door switches

Non-Door lock

Model	Appearance	Features
D4NS Safety-door Switch		Lineup with up to 3 contacts: 1NC/1NO, 2NC, 2NC/1NO and 3NC M12 connector type for quick wiring and easy replacement For standard loads and micro loads Metal head types available
D4GS-N Slim Safety Door Switch		Slim housing only 17 mm wide (3 contacts) Reversible design allows front or rear mounting Lineup with up to 3 contacts: 1NC/1NO, 2NC, 2NC/1NO and 3NC IP67 protection
D4BS Safety-door Switch		 Direct opening mechanism opens switch contact when protective cover is opened Wide temperature range: -40 to 80°C IP67 rated switch box (EN 60947-5-1)

Guard Lock Safety Door Switch

Model	Appearance	Features
D41G High-Coded Guard Lock Safety Door Switch (For Gate) Cat.No.F114	NEW NEW	Tamper-proof safety door switch to prevent human error Integrated door handle structure reduces guarding design time Integrated handle's smooth operation enables quick emergency exit Switch can be unlocked when power supply is unavailable to avoid being trapped inside Complies with ISO 14119 (Type 4/High Coded),ISO 13849-1 (PLe)
D41L High-Coded Guard Lock Safety Door Switch Cat.No.F113	NEW NEW	Tamper-proof safety door switch to prevent human error Hygienically designed switch Unique locking mechanism prevents water and foreign matter from collecting smooth surface leaves no wiping unevenness Complies with ISO 14119 (Type 4/High Coded), ISO 13849-1 (PLe) ECOLAB certified
D4SL-N Guard Lock Safety-door Switch Cat. No. C146		Reduced wiring time with one-touch attachment and removal 4, 5 and 6 contact types Key holding force: 1,300 N Turning key insertion point without detaching head Drive solenoid directly from the controller
D4JL Guard Lock Safety-door Switch		Strong key holding force: 3,000 N (plastic housing) 2 safety circuits and 2 monitor contacts for various monitoring patterns For standard loads and micro loads Trapped key and rear release button prevent workers from getting trapped inside hazardous areas IP67 protection
D4NL Guard Lock Safety-door Switch		Built-in switches with multiple-contact construction are available. Key holding force: 1,300N For standard loads and micro loads Various conduit types, e.g. M20 IP67 protection
D4BL Guard Lock Safety-door Switch		Automatic mechanical locking by inserting operation key Release by applying voltage to solenoid Auxiliary release key for emergency unlock IP67 protection

Safety-door Hinge Switch

Model	Appearance	Features
D4NH Safety-door Hinge Switch		Lineup with up to 3 contacts: 1NC/1NO, 2NC, 2NC/1NO, 3NC, 1NC/1NO MBB and 2NC/1NO MBB M12 connector type for quick wiring and easy replacement For standard loads and micro loads
WEB		

Non-Contact Safety Door Switch

Model	Appearance	Features
D41D High-Coded Non- Contact Safety Door Switch Cat.No.F112	NEW NEW	 Tamper-proof safety door switch to prevent human error Easy automatic pairing Fits in narrow spaces and corners inside machines three types of actuators Complies with ISO 14119 (Type 4/High Coded), ISO 13849-1 (PLe)
D40A Compact Non-contact Door Switch Cat. No. C140		Stable operation reduces controller errors caused by unstable doors Connect up to 30 non-contact door switches with LED to one controller Reversible switch provides flexibility in installation Two color LED indicator for easy maintenance PLd/Safety Category 3
D40Z Compact Non-contact Door Switch Cat. No. C145		Conforms to ISO 13849-1 (PLe/Safety Category 4) Switch's LED indication patterns for easy troubleshooting

Mounting brackets(Slide Key) and door handles for access doors to hazardous areas are available.

Model	Appearance	Features
D41G-A2 -E(T) D41G-actuators With door-handle Emergency exit unit Cat.No.F114	NEW NEW	Integrated door handle structure reduces guarding design time Integrated handle's smooth operation enables quick emergency exit Switch can be unlocked when power supply is unavailable to avoid being trapped inside
D4SL-NSK10-LK D4SL-N-mounting Slide Key Cat. No. C146		Lockout key prevents workers from getting trapped inside hazardous areas Vertical D4SL-N Guard Lock Safety-door Switch can be easily mounted on a 40 x 40 mm aluminum frame Plastic housing suitable for lightweight doors
D4NS-SK D4JL-SK D4NS/D4JL-mounting Slide Key		 Door switch attachments for doors in various sizes from 20 x 20 mm aluminum frames to large guards around robots Shortens design time for door switch mounting part

■ Safety sensors

Model	Appearance	Features
F3SG-SR Safety Light Curtain Cat. No. F105 F3SG-PG Safety Multi-Light Beam	<u>NEW</u>	Conforms to major international standards Environmental resistance and rugged structure for use in any environment (IP67, IP67G *) A broad line-up, from finger protection to body protection Flexible height model for easy integration into machines and lines For diverse applications, from simple protection to data utilization
Cat. No. F105		* IEC 60529/JIS C 0920 Annex 1
F3SG-SR-K Safety Light Curtain IP69K model Cat. No. F105	<u>NEW</u>	■ IP69K (ISO 20653) protection for high-pressure wash-down applications ● Offers the same specifications and functionality as F3SG-4SRB□□ standard model. Detection capability of 14- and 25-mm dia. ● Conforms to major international standards
F3SG-RR Safety Light Curtain (Robust type) Cat. No. F094		Mechanical seal structure prevents cutting oil from getting inside Special materials and cables significantly enhanced oil resistance Rugged and compact housing. Perfect fit installation IP67G (JIS C 0920 Annex 1) rated
F3SG-RA/RE Safety Light Curtain (Advanced type, Easy type) Cat. No. F094		F3SG-RA (Advanced type) Rugged and compact New muting function to increase both productivity and safety All models designed for global use. PNP/NPN selection by DIP switch Conforms to major international standards including Chinese standard GB 4584 F3SG-RE (Easy type) Provides simple safety functions - saving TCO by reducing errors Simple wiring with only 4 wires Fast response time of 5 ms
F3SJ-A Safety Light Curtain (ADVANCED Type) Cat. No. F074		Muting and blanking functions available Series connection up to 4 sets Multiple versions available: Finger/hand/hand and arm/leg and body protection Protective heights from 245 mm to 2,500 mm Mounting bracket included
F3SJ-B/E Safety Light Curtain (BASIC Type, Easy type) Cat. No. F074		F3SJ-B (BASIC Type) Series connection up to three sets. Fits a U-shaped or L-shaped pattern Muting function to temporarily disable the safety light curtain when a workpiece passes through. LED indicators for checking wiring status F3SJ-E (EASY Type) Simple and affordable hand protection 1/2 the mounting time (Comparison with existing Omron products)
E3ZS Single-beam Safety Sensor WEB		Complies with EN and IEC standards Sensing distance: 3 m Used together with G9SP Safety Controller For hazardous gaps in machines
F3W-MA Smart Muting Actuator Cat. No. F094		Integrated sensor system utilizing multiplebeam sensor technology Configure muting systems in combination with safety light curtains Chattering/void space prevention mode to prevent impact of small object holes
F3SP-B1P Control Unit for safety sensors		Control unit for F3SG-RA/F3SJ-B/F3SJ-A Safety Light Curtain Quick connection to light curtains using double-end connector cables Easy connection to light curtains (Use Double-Ended Cables) Note: The F3SP-B1P in combination with F3SG-RA/F3SJ-B/F3SJ-A conforms to standards.

■ Presence sensing devices

Model	Appearance	Features
OS32C Safety Laser Scanner		Small size (104.5 mm) and lightweight (1.3 kg) Safety zone up to 4 m, warning zone up to 15 m, and detection angle up to 270° Low-power consumption (5 W) extends operation time of battery powered systems like AGVs Monitor operating status and measurement data over EtherNet/IP™
UMA/SCC Safety Mat/ Controller		1 and 2 cable types Meets EN ISO 13849-1 (PLd/Safety Category 3) and EN ISO 13856-1 Can be used with MC3 Safety Mat Controller or NX Safety Controller Complies with North American safety standards including ANSI/RIA 15.06 A wide variety of mat sizes and trims
SGE/SCC Safety Edge/ Edge Controller		 SGE Safety Edge in combination with SCC Edge Controller meets Safety Category 3 when built-in relays directly block hazards Simple one-unit structure integrating sensor and cover Side force resistant Various sensor lengths (150 to 6,100 mm) and heights (34 to 80 mm) Compliant with EN1760-2 (Safety edge standard)

■ Emergency stop switches

Model	Appearance	Features
A165E Emergency Stop Switch (16-dia.)		Direct opening mechanism opens contacts in emergencies Safety lock mechanism prevents misuse Modular construction; easy installation using snap-in switch 3 contacts built into a single block (A165E-U)
A22NE-PD Emergency Stop Pushbutton Switch (22-dia. or 25-dia.) Cat. No. A263		Push-in Plus Terminal Block Model with Lock-lever-linked Contact Function Lock-lever-linked Contact function detects improper installation of switch unit Compact design and changed wiring direction reduce control panel size Push-in plus terminals provide vibration resistant connections, reducing maintenance work Lineup with up to 4 contacts P65 oil-resistant (non-lighted)/IP65 (lighted)/IP69K for high-temperature, high-pressure washdown (pull-reset)
A22NE-P Emergency Stop Pushbutton Switch (22-dia. or 25-dia.) Cat. No. A263		Push-in Plus Terminal Block Model Compact design and changed wiring direction reduce control panel size Push-in plus terminals provide vibration resistant connections, reducing maintenance work Lock lever for easy mounting Lineup with up to 6 contacts P65 oil-resistant (non-lighted)/IP65 (lighted)/IP69K for high-temperature, high-pressure washdown (pull-reset)
A22E Emergency Stop Pushbutton Switch (22-dia. or 25-dia.) Cat. No. A263		Screw Terminal Block Model Increased wiring efficiency with 3-row mounting of switch blocks (Non-lighted model: 3 switch blocks can be mounted for multiple contacts) Round or forked crimp terminals can be used for installation IP65 oil-resistant (non-lighted)/IP65 (lighted) Bundled lock plate fixes lever to prevent operation unit and switch blocks from separating
A22Z-EG Series E-stop Shroud		Minimizes accidental activation, preventing operating errors A22Z-EG1: EMERGENCY OFF legend plate included A22Z-EG2: recessed shroud Spacers can be used to adjust amount of protrusion

■ Enabling devices

Model	Appearance	Features
A4EG Enabling Grip Switch	İII	3-position switch with clicking feel Configure safety circuits easily by combining with G9SX-GS Safety Guard Switching Unit Models with emergency stop switch or momentary operation switch available Optional holding key (sold separately) to change modes
A4E Enabling Switch		3-position switch with clicking feel Complies with American national standard ANSI/RIA R15.06-1999 Can be mounted in two directions
A22LK Guard Lock Safety Key Selector Switch WEB		Secure equipment activation during maintenance Guard lock of operation unit prevents misuse The key has the same shape as the following key Key of A22TK Safety Key Selector Switch Trapped key of D4JL Guard Lock Safety-door Switc Lockout key of D4SL-NSK10-LK Slide Key
A22TK Safety Key Selector Switch		Secure equipment activation during maintenance 30 key types prevent locking devices from being easily disabled Key has the same shape as trapped key of D4JL Guard Lock Safety-door Switch and lockout key of D4SL-NSK10-LK Slide Key. These units can be combined to improve safety (Specify the same key type) Common to switch blocks of A22E Emergency Stop Switch (Non-lighted model only)

■ Safety relay units

Model	Appearance	Features
G9SA Safety Relay Unit		 Compact design Two-hand controller available Simple expansion connection Fast response time: 10 ms Operating status indicators Finger protection construction Modules with 3 or 5 safety contacts and OFF-delay timing
G9SB Safety Relay Unit		 17.5 mm- and 22.5 mm-wide housing Connectable with safety area sensors Fast response time: 10 ms Operating status indicators Finger protection construction
G9SE Safety Relay Unit		 17.5 or 22.5 mm width to save mounting space Simple wiring using Push-In Plus terminal block Easy maintenance with status indicators One unit for various safety devices, from contact input to PNP input

WEB Mark...Refer to your local OMRON website

■ Flexible safety units G9SX Series

Model	Appearance	Features
G9SX Flexible Safety Unit		Logical "AND" function to implement partial/global stopping of a machine Solid-state outputs (excluding expansion units) Clear LED diagnosis of all inputs and outputs
G9SX-NS Non-Contact Door Switch Controller Cat. No. C140		Connect up to 30 D40A/D40Z Compact Non-Contact Door Switches to one controller Logical "AND" function to implement partial or global stopping of a machine No programming required Both non-contact door switches and conventional key-type safety-door switches can be input to G9SX-NSA
G9SX-GS Safety Guard Switching Unit		Two operation modes to support auto switching and manual switching External indicator outputs to indicate switching status of two safety input devices Auxiliary outputs for monitoring of safety inputs, safety outputs, and errors Clear LED diagnosis of all inputs and outputs Clear and transparent segmentation of safety functions by use of unique logical "AND"connection
G9SX-SM Standstill Monitoring Unit		Based on Back EMF operation Ready to use - covering all standard applications without additional setup User Configuration for fine-tuning of sensitivity Clear LED diagnosis of all inputs and outputs Up to Cat. 4 according to EN 954-1, PLe according to EN ISO 13849-1, and SIL 3 according to IEC/EN 62061

■ Safety Network Controller NX Series EtherNet/IP (CIP-Safety)



Model	Appearance	Features
NX-CSG320/ SL5/SI/SO Communication Control Unit/ Safety CPU Unit/ Safety Input Unit/ Safety Output Unit Cat. No. F104		CIP Safety on EtherNet/IP Is Supported Feature EtherNet/IP Communications Port The Standard Unit of NX-series Available Excellent Connectability with OMRON Safety I/O Devices Support for the IEC 61131-3 Programming Environment Program Languages Based on the IEC 61131-3 International Standard Programming with Variables Complete Advanced Validation Checking Safety Programs and Safety Parameters Debugging
GI-SMD/SID Safety I/O Terminal GI-S Series		Support for CIP Safety on EtherNet/IP Standard-feature EtherNet/IP port Easy programming with Sysmac Studio
SYSMAC-SE/FE Automation Software Sysmac Studio Cat. No.P138	Symus Studio	One software for motion, logic, safety, drives, vision and HMI Fully compliant with open standard IEC 61131-3 and Japanese standard JIS B3503 Supports Ladder, Structured Text and Function Block programming with a rich instruction set CAM editor for easy programming of complex motion profiles One simulation tool for sequence and motion in a 3D environment Advanced security function with 32 digit security password

WEB Mark...Refer to your local OMRON website

■ Safety Controller NX Series EtherCAT (FSoE) + EhterNet/IP (CIP-Safety) Safety over EtherCAT. Safety Over EtherCAT.



Model	Appearance	Features
NX102- NX1 CPU Unit NX-SL5 Safety CPU Unit SL5 NX-SI/SO Safety Input Unit/ Safety Output Unit Cat. No. F104	THE STATE OF THE S	Fast and accurate control by synchronizing all machine devices with the PLC and Motion Engines Three built-in industrial Ethernet ports OPC UA server functionality Up to 12 axes of control via EtherCAT Up to 32 local NX I/O Units DC power supply without battery backup Fully conforms to IEC 61131-3 standard programming PLCopen Function Blocks for Motion Control allow users to create complex programs quickly and easily Direct connection to a database, with no special unit, software, or middleware required (NX102-□□20)
SYSMAC-SE Automation Software Sysmac Studio Cat. No.P138	Syrmas Studio	 One software for motion, logic, safety, drives, vision and HMI Fully compliant with open standard IEC 61131-3 and Japanese standard JIS B3503 Supports Ladder, Structured Text and Function Block programming with a rich instruction set CAM editor for easy programming of complex motion profiles One simulation tool for sequence and motion in a 3D environment Advanced security function with 32 digit security password

■ Safety Controller NX Series EtherCAT (FSoE) Safety over EtherCAT. ←



Model	Appearance	Features
NX102/SL3/ SI/SO NX1 CPU Unit, Safety Control Units		Support for the IEC 61131-3 Programming Environment Program Languages Based on the IEC 61131-3 International Standard Programming with Variables Complete Advanced Validation Checking Safety Programs and Safety Parameters Debugging
NX701/102-, NJ501/301/101 -CPU NX/NJ Series CPU Unit NX-ECC/SL3/ SI/SO EtherCATCoupler Unit, Safety Control Units Cat. No. F101		 Integrated safety into machine automation possible by connecting with the NX-series EtherCAT Coupler. The Safety CPU Unit controls up to 128 Safety I/O Units. 4 or 8 points per Safety Input Unit. The 4-point Safety Input Unit can be directly connected with OMRON Non-contact Switches and Singlebeam Sensors. 2 or 4 points per Safety Output Unit. The 2-point Safety Output Unit is characterized by large output breaking current of 2.0 A. The Safety Units can be freely allocated in any combination with standard NX I/O. Compliant with IEC61131-3 Safety programs can be standardized and reused efficiently by using POUs for design and operation.
SYSMAC-SE Automation Software Sysmac Studio Cat. No. P138	Systemas Studio	One software for motion, logic, safety, drives, vision and HMI Fully compliant with open standard IEC 61131-3 and Japanese standard JIS B3503 Supports Ladder, Structured Text and Function Block programming with a rich instruction set CAM editor for easy programming of complex motion profiles One simulation tool for sequence and motion in a 3D environment Advanced security function with 32 digit security password

WEB Mark...Refer to your local OMRON website

■ Safety Controller NX Series Stand-alone System

Model	Appearance	Features
NX-EIC202/ SL3/SI/SO EtherNet/IP Coupler Unit, Safety Control Units		 Up to 63 NX-IO Units can be connected to one EtherNet/IP Coupler Unit. Standard and high-performance units can be mixed1. * Each Coupler plus its I/O form just a single EtherCAT node on the network. I/O control and safety control can be integrated by connecting Units for safety. The IP address can be found on the label on the Unit, without using software. Slave configuration by Sysmac Studio can be done centrally via the controller, or on-the-spot using the Coupler's built-in USB port. * Input per Coupler Unit: Maximum 504 bytes, Output per Coupler Unit: Maximum 504 bytes
SYSMAC-SE/ NE/FE Automation Software Sysmac Studio Cat. No. P138	Symnas Studio	 One software for motion, logic, safety, drives, vision and HMI Fully compliant with open standard IEC 61131-3 and Japanese standard JIS B3503 Supports Ladder, Structured Text and Function Block programming with a rich instruction set CAM editor for easy programming of complex motion profiles One simulation tool for sequence and motion in a 3D environment Advanced security function with 32 digit security password

■ Safety Controller G9SP Series

Model	Appearance	Features
G9SP Safety Controller		 Easy programming for complex safety control Unique programming software to support easy design and verification Memory cassette for easy duplication of configuration
WS02- G9SP -V G9SP Configurator Cat. No. F090		G9SP configuration tool Easy setup and configuration Simulation for easy verification User-defined Function Blocks greatly reduce design time

■ Safety Network Controller DeviceNet Safety NE1A/NE0A Series

Model	Appearance	Features
NE1A- SCPU(-EIP) Series Safety Network Controller		Achieve Safety Control through Programming. NE1A-SCPU Compact Safety Controller. Reduced wiring with safety networks. Connect up to 32 Safety Terminals. Monitor the safety system from Standard Controllers across the network. ISO13849-1 (PLe) and IEC 61508 SIL3 certification. NE1A-SCPU-EIP Monitors safety systems via EtherNet/IP. Equipped with master functions of CIP Safety on DeviceNet. Does not require external devices for connecting Safety Network Controller and EtherNet/IP.
NEOA-SCPU Series Safety Network Controller		Ideal for safety applications with up to 12 inputs Safety category compliant circuits can be built easily Reusable user-defined safety circuit templates for easy standardization TÜV-certified templates available NE0A operating status can be monitored by standard DeviceNet master Network distribution in combination with NE1A Safety Controller
DST1 Series Safety I/O Terminal WEB		Terminals for distributed safety components reduce wiring Up to 12 inputs for safety signals Up to 8 safety outputs (solid state or relay) Safety system can be monitored by standard controller via networks Up to Cat. 4 according to EN 954-1/ISO 13849-1 and SIL 3 according to IEC 61508 DST1-XD0808SL-1 with built-in logic functions for high-speed processing in applications requiring partial stopping of safety systems
NE1A-EDR01 EtherNet /IP-DeviceNet Router		Allows safety system to be monitored via Ethernet Remote operation of safety system from PC Monitors safety system by other vendor's PLC via Ethernet UDP packet messages supported
WS02- CFSC1-J/E Network Configurator		Configuration tool for NE Series I/O configuration of safety network controllers and safety I/O terminals Safety circuit programming Monitoring of safety circuits Includes DeviceNet Configurator functions

WEB Mark...Refer to your local OMRON website

Sysmac and SYSMAC are trademarks or registered trademarks of OMRON Corporation in Japan and other countries for OMRON factory automation products.

Ecolab and its logo are registered trademarks of Ecolab USA Inc.

STI is a trademark or registered trademark of OMRON Corporation in Japan and other countries.

Windows is either registered trademarks or trademarks of Microsoft Corporation in the United Status and/or other countries.

Other company names and product names in this document are the trademarks or registered trademarks of their respective companies.

The product photographs and figures that are used in this catalog may vary somewhat from the actual products. Microsoft product screen shot(s) reprinted with permission from Microsoft Corporation.

■ Safety relays

Model	Appearance	Features
G7SA Relay with Forcibly Guided Contacts Cat. No. J120		Relays with forcibly guided contacts (EN/IEC 61810-3, certified by VDE) Compact and slim design 4- and 6-pole relays available Terminals are arranged for easy PCB layout Reinforced insulation between inputs, outputs and poles
G7SE Relay with Forcibly Guided Contacts WEB		NO contacts: 10 A at 250 VAC and 10 A at 30 VDC, NC contacts: 6 A at 250 VAC and 6 A at 30 VDC (for resistive loads) Relays with forcibly guided contacts (EN/IEC 61810-3, certified by VDE) Supports CE marking of machinery (Machinery Directive) Track-mounting and back-mounting sockets available
J7KC Magnetic Contactor Cat. No. J230	NEW.	 Push-In Plus wiring Technology saves Wiring and Maintenance time Compliant with EN60947-1 Mirror Contact and ideal for safety applications High Contact Reliability (Min. 5 VDC, 3 mA) by Bifurcated contacts Ideal for motor Control up to 2.2 kW (200 to 240 VAC), 5.5 kW (380 to 440 VAC), AC-3 class
G7Z Power Relay	A STATE OF THE STA	Switching current 160 A (40 A rating/4-pole/IEC-AC1) Relay in combination with auxiliary contact block meets EN 60947-4-1 Safety function with mirror contacts in various configurations Reduced openings to protect against dust and foreign matters Compact, cost efficient solution for applications such as inverters, UPS, solar and fuel-cell battery circuits

WEB Mark...Refer to your local OMRON website

■ Safety drives

Model	Appearance	Features
R88M-1A / R88D-1SAN -ECT AC Servo System with Safety Functionality Cat. No. I838/I842	NEW NEW	Advanced safety functions: STO/SS1/SS2/SOS/SLS/SLP/SDI/SBC Servo drive for rotary motors Up to 3 kW Battery-free absolute encoder Power, encoder and brake in one pre-assembled cable
R88M-1 / R88D-1SN -ECT AC Servo System		 Safety function: STO Servo drive for rotary motors Up to 15 kW Battery-free absolute encoder
3G3MX2-V1 Multi-function Compact Inverter		Safety function: STO PM motor control helps save energy Positioning functionality Up to 15 kW Drive Programming
3G3RX2 High-function General-purpose Inverter Cat. No. 1921/1923		 Safety function: STO PM motor control helps save energy Triple rating: Normal Duty (ND), Low Duty (LD), and Very Low Duty (VLD) Up to 132 kW Drive Programming

Introduction of safety component catalogs



Safety Light Curtain/ Safety Multi-Light Beam

F3SG-SR/PG Series Cat.No. F105



Safety Network Controller

NX Series

Cat.No. F104




High-Coded Safety Door Switch

D41 Series

Cat.No. F115

For daily trouble of machine safety

Instruction manual for safety design and safety standards $\lceil \text{SAFETY SOLUTION TECHNICAL GUIDE} \rceil$



Note: Do not use this document to operate the Unit.